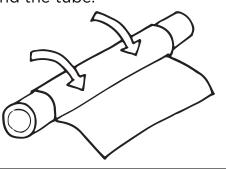


Build a Rocket

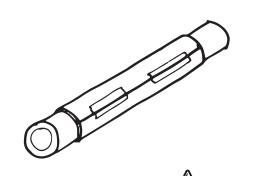
Step 1:

Roll one sheet of paper tightly around the tube.



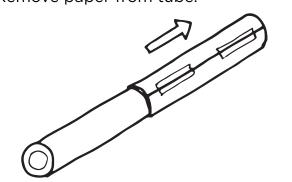
Step 2:

Tape rolled paper closed.



Step 3:

Remove paper from tube.



Step 4:

Add fins and make a nose cone. (Nose cone must be airtight!)







Fold over one end of rolled paper



and tape the folded end closed.



Credit

Adapted from the NISE Network's Stomp Rockets activity (https://www.nisenet.org)



The Statewide Star Party is made possible by the generous grant support of the North Carolina Space Grant.